







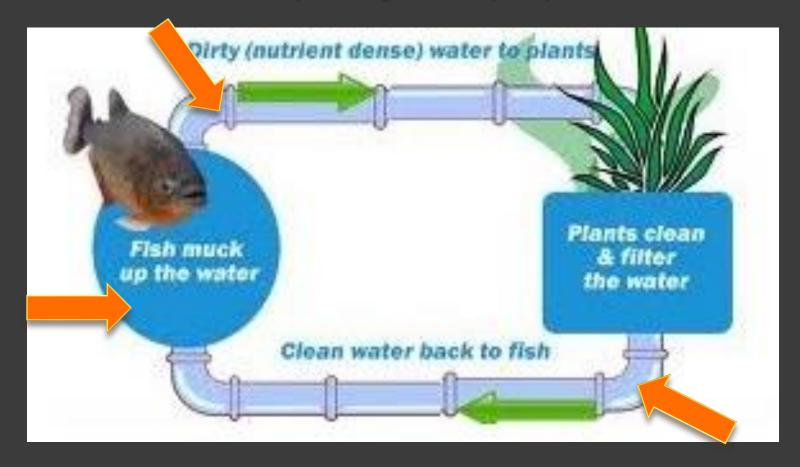


WATER QUALITY

Utra Mankasingh

University of Iceland

Water quality in aquaponics




The water quality on each part of the system affects the other

Balance aquaculture and hydroponics? Needs of the fish balanced with needs of the plant

Water quality could be measured at several points depending on WHY measured

PARAMETERS TO BE MEASURED AND WHY



- pH , Temperature
- alkalinity
- DO
- ammonia/ammonium
- nitrate/nitrite
- BOD/COD
- phosphate

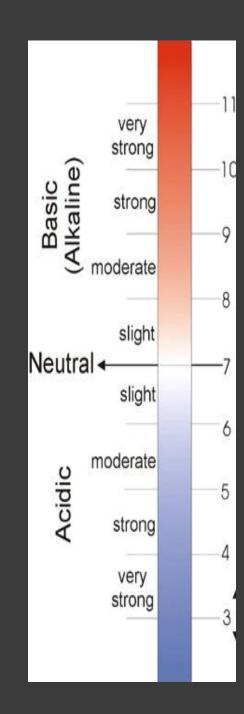
Note: ammonia is pH, temperature and life-stage dependant



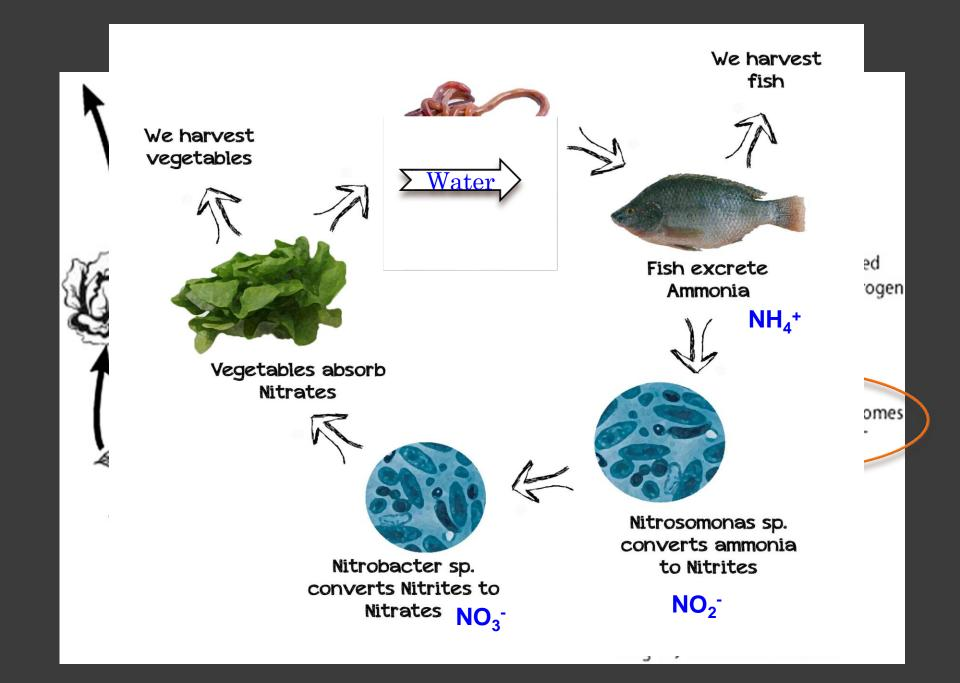
- ♦ pH
- alkalinity
- DO
- ammonia/ammonium
- nitrate/nitrite
- phosphate
- macronutrients: K, Ca, Mg
- Fe, B
- BOD/COD

pH – the master variable

- pH is a measure of acidity
- ♦ influences water quality parameters: e.g. % NH₃ vs. NH₄⁺
- Acceptable range for fish culture, usually pH 6.5 to pH 9.0
- Guidelines for warm water fish suggest :
 - pH<4.0 acid death point;
 - pH 4.0 5.0, no production
 - pH 6.5 9.0, desirable range for fish production,
 - pH 9.0 11.0, Slow growth,
- Plants prefer slightly acidic environments, pH 5.5 6.5
- ✤ COMPROMISE: pH 7

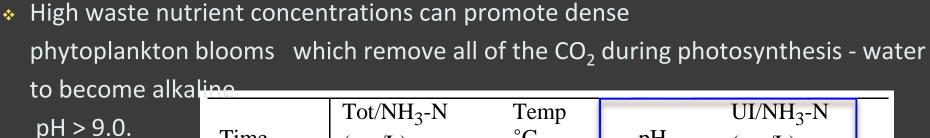


(PHILMINAQ,: Lawson 1995, Tarazona and Munoz, 1995)



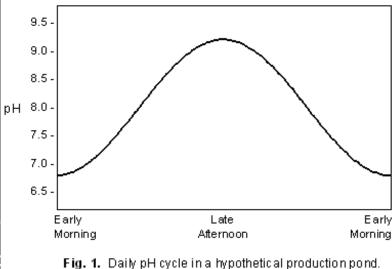
Acidity, CO₂ ammonia and pH

- Tank CO₂ concentrations and pH, are affected by respiration and photosynthesis.
- As daylight progresses, the rate of photosynth uptake. This removal of CO₂ causes the pond p
- pH is highest late in the afternoon



Time	Tot/NH ₃ -N (mg/L)	Temp °C	рН	UI/NH ₃ -N (mg/L)
0400 hr	2.7	28	7.0	0.019
1600 hr	2.7	30	9.0	1.2

Table 1. pH changes the amount of total ammonia (Tot/NH3-N) present as un-ionized ammonia-nitrogen (UI/NH3-N),

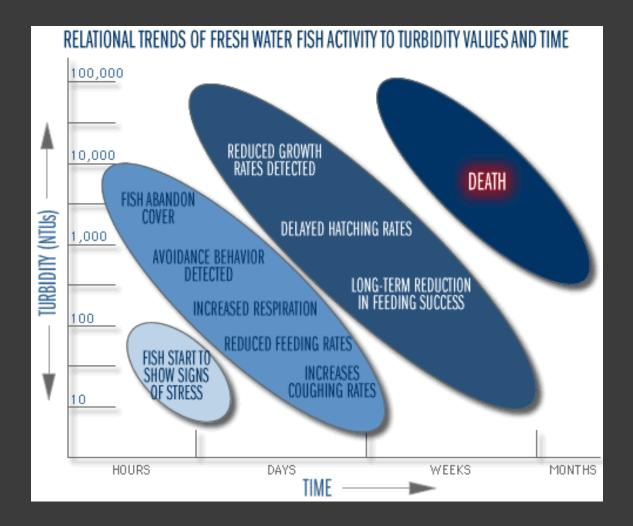


ALKALINITY

- Alkalinity buffers pH changes that occur naturally as a result of photosynthetic activity of the chlorophyll-bearing vegetation.
- Components of alkalinity such as carbonate and biocarbonate will complex some toxic heavy metals and reduce their toxicity markedly

DO, BOD, COD

- Too little oxygen over prolonged periods can cause stress, disease and mortality
- Dissolved oxygen affected by temperature and salinity
- DO decreases as temperature increases
- chronic problems with DO could be due to too much organic matter/algal growth/turbidity
- BOD and COD are measures of how much oxygen is being used for breakdown of the substances...



MEASUREMENT AND FREQUENCY

♦ pH → daily to weekly

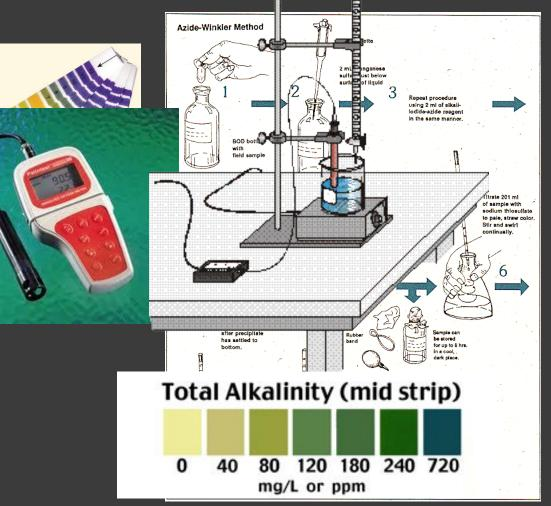


- DO continuously/ at least daily 30 day average for adult, 7 day average for early stage
- alkalinity , weekly unless there is a chronic problem with pH/buffering, should be greater than 20mg/L CaCO₃
- ammonia/ammonium dependant on pH, T °C and life-stage
- nitrate/nitrite = none for aquatic life, but high loads can lead to eutrophication which can lead to reduced DO
- BOD/COD, usually... 6-monthly, esp if a chronic problem with DO and turbidity
- phosphate more than 100µg/L can lead to eutrophicaiton
- macronutrients: K, Ca, Mg
- micronutrients: Fe, B

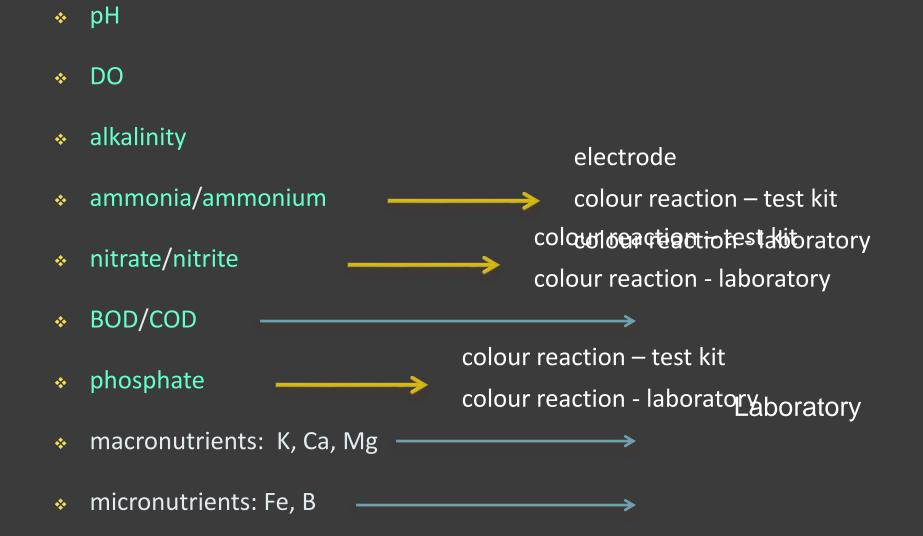


MEASUREMENT AND FREQUENCY

- ✤ pH
- DO
- alkalinity
- ammonia/ammonium
- nitrate/nitrite
- BOD/COD
- phosphate
- macronutrients: K, Ca, Mg
- micronutrients: Fe, B



MEASUREMENT AND FREQUENCY



How often should I measure...?

Parameter	recommended frequency of measurement	Guidelines	Reference
рН	continuous, or daily		
Ammonia NH ₃ (unionised)/ NH ₄	daily to weekly	measured as TAN, chronic exposure, pH 7, 17mg/l; acute – 1.9mg/l	USEPA
nitrate	weekly to monthly		
nitrite	weekly to monthly		
phosphate	weekly to monthly	0.01-3 mg/l P	
DO	continuous, or daily	>5mg/L, >6mg/L sensitive	
BOD	6-monthly		
COD	6-monthly		
Bacterial coliforms	6-monthly (?)		

WHAT ARE THE QUESTIONS

- What are the best conditions for different fish? different plants?
- What are the best combinations?
- conversion ratios? Calculations..
- water quality vs nutrition vs resource reuse
- What are the essential parameters to be measured : pH, DO, temperature, ammonia
- Standards standards for aquaculture can be used to an extent...
- What is regulated.? How do we get there?

photosynthesis uses CO2 and produces O2

9.5 -

9.0 -

8.5 -

7.5 -

7.0 -

6.5 -

Early

Morning

рН 8.0-

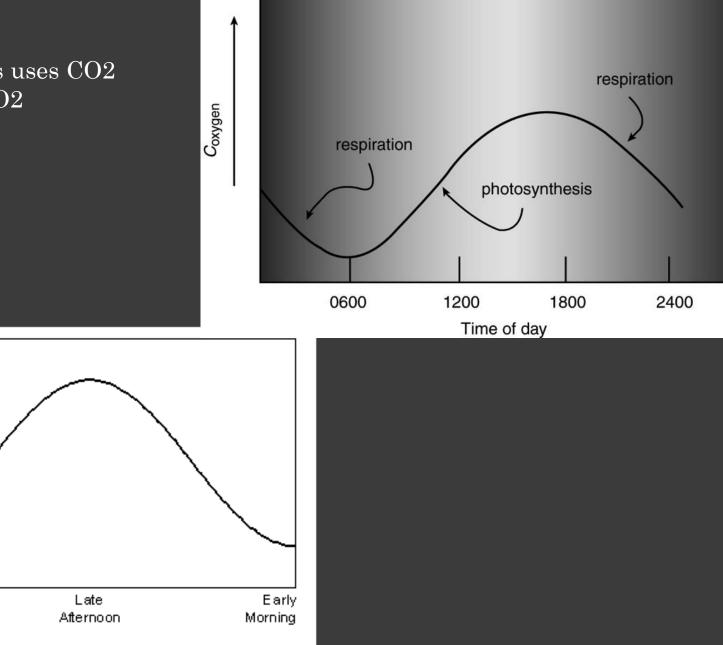


Fig. 1. Daily pH cycle in a hypothetical production pond.